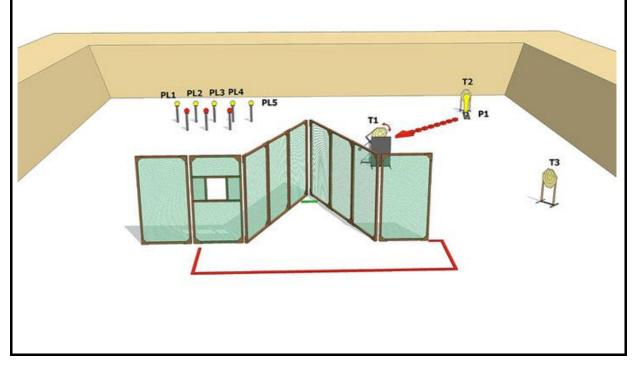
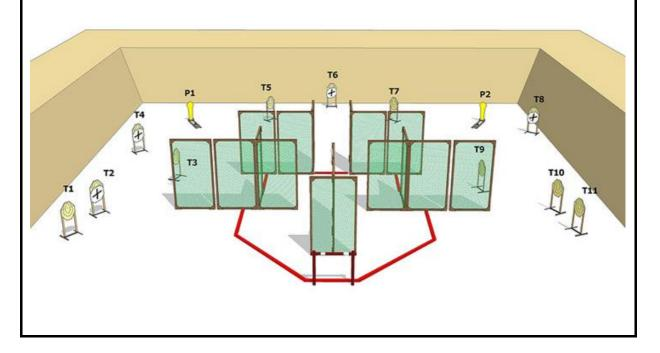


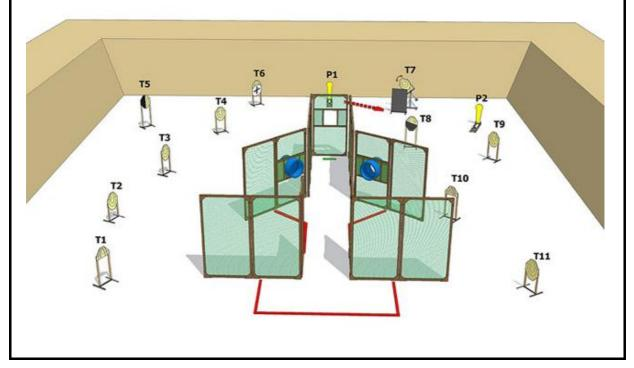
1	SCORING
START POSITION: Standing relaxed at marker. Gun is loaded and Holster.	Scoring : 12 rds. 60 points
STAGE PROCEDURE: On signal, engage all targets. Note:	Targets: 3 IPSC Targets , 5 Plates, 1 Poppers
	Start-Stop: Audible - Last Shot
visible when at rest.	



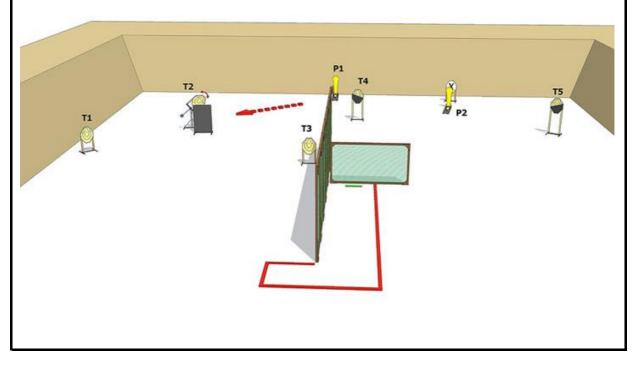
2		SCORING
START POSITION: Standing relaxed at marker. Both Hand Touch Marker Facing Uprange. Gun is loaded with Chember Empty and Holster.	Scoring :	24 rds. 120 points
STAGE PROCEDURE: On signal, Engage all targets.	Targets: Start-Stop:	11 IPSC Targets , 2 Poppers Audible - Last Shot



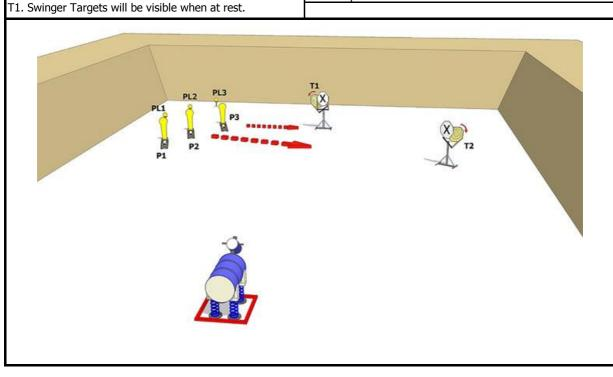
3		SCORING
START POSITION: Standing relaxed at marker. Gun is loaded and Holster.	Scoring :	24 rds. 120 points
STAGE PROCEDURE: On signal, engage all targets. Note:	Targets:	11 IPSC Targets , 2 Poppers
Popper P1 activate swinger T7. Swinger Target will be visible when at rest.	Start-Stop:	Audible - Last Shot



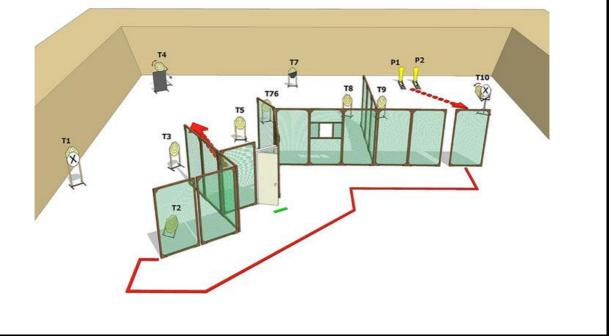
4	SCORING
START POSITION: Standing relaxed at marker. Gun is loaded and Holster.	Scoring : 12 rds. 60 points
STAGE PROCEDURE: On signal, engage all targets. Note:	Targets: 5 IPSC Targets , 2 Poppers
Popper P1 activate swinger T2. Swinger Target will be visible when at rest.	Start-Stop: Audible - Last Shot



5		SCORING
START POSITION: Sitting on the horse, Both Hand	Scoring :	10 rds. 50 points
Touch the Mark, Gun is loaded with Chember Empty and	-	
Holster.		
STAGE PROCEDURE: On signal, engage all targets. Note:		2 IPSC Targets ,3 Plates, 3 Poppers.
Popper P2 activate swinger T2, Popper P3 activate swinger	Start-Stop:	Audible - Last Shot

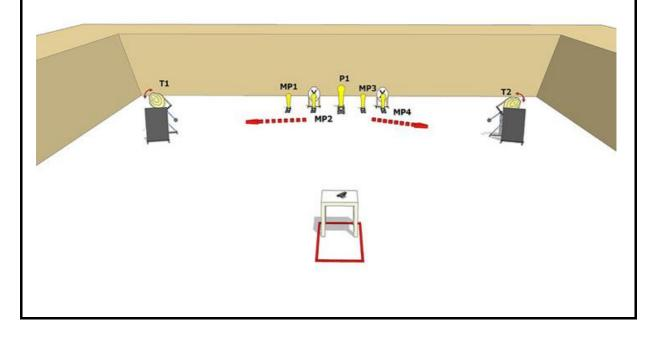


6		SCORING
START POSITION: Standing relaxed at marker. Gun is loaded and Holster.	Scoring :	22 rds. 110 points
STAGE PROCEDURE: On signal, engage all targets. Note:		10 IPSC Targets , 2 Poppers.
Door activate Swinger T4. Popper P1 activate swinger T10. Swinger Target will be visible when at rest.	Start-Stop:	Audible - Last Shot



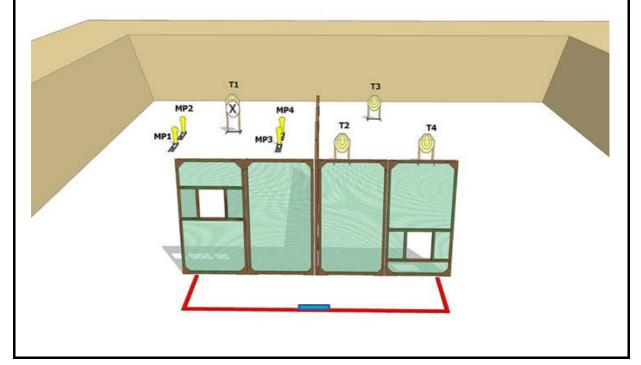
7	SCORING
START POSITION: Standing relaxed at marker. Gun is loaded and Holster.	Scoring : 22 rds. 110 points
STAGE PROCEDURE: On signal, Engage all targets.	Targets:10 IPSC Targets , 2 Plates.Start-Stop:Audible - Last Shot

8	SCORING
START POSITION: Standing relaxed at marker. Gun is loaded with chember empty and place on table.	Scoring : 9 rds. 45 points
STAGE PROCEDURE: On signal, engage all targets. Note: Popper MP2 activate swinger T1, Popper MP3 activate	Targets:2 IPSC Targets , 5 Poppers.Start-Stop:Audible - Last Shot
swinger T2. Swinger Targets will be visible when at rest.	

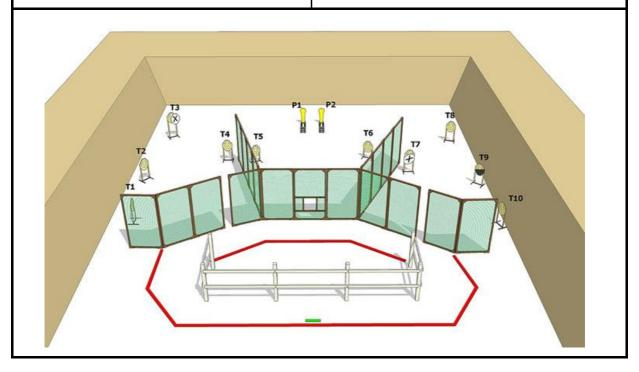


9	SCORING
START POSITION: Standing relaxed at marker. Gun is loaded and Holster.	Scoring : 12 rds. 60 points
STAGE PROCEDURE: On signal, Engage all targets.	Targets: 4 IPSC Targets , 4 Plates.
	Start-Stop: Audible - Last Shot

10		SCORING
START POSITION: Standing relaxed at marker. Gun is loaded and Holster.	Scoring :	12 rds. 60 points
STAGE PROCEDURE: On signal, Engage all targets.	Targets:	4 IPSC Target , 4 Plates
	Start-Stop:	Audible - Last Shot
	Penalties:	Procedural -10 No Shoot -10 Miss -10

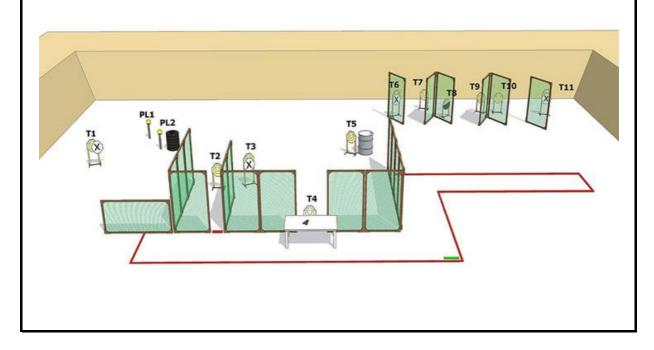


11	S C O R I N G		
START POSITION: Standing relaxed at marker. Gun is loaded and Holster.	Scoring : 22 rds. 110 points	Scoring :	
STAGE PROCEDURE: On signal, Engage all targets.	Targets: 10 IPSC Targets , 2 Poppers.	Targets:	
	Start-Stop: Audible - Last Shot	Start-Stop:	



Noted: Stage 12 is Chronograph

13		SCORING
START POSITION: Standing relaxed at marker. Gun is unloaded and place on table.	Scoring :	22 rds. 120 points
STAGE PROCEDURE: On signal, Engage all targets.	Targets:	11 IPSC Targets, 2 Plates
	Start-Stop:	Audible - Last Shot



Phuket IPSC Handgun Championship 2015 Level III

14	SCORING
START POSITION: Standing relaxed at marker. Gun is loaded and holster.	Scoring : 32 rds. 160 points
STAGE PROCEDURE: On signal, Engage all targets.	Targets: 14 IPSC Targets , 2 Plates, 2 Poppers
	Start-Stop: Audible - Last Shot
	T8 PL2 T9 T10 T12 T14 T14

15	SCORING		
START POSITION: Standing relaxed at marker. Gun is loaded and holster.	Scoring :	32 rds. 160 points	
STAGE PROCEDURE: On signal, Engage all targets.	Targets:	14 IPSC Targets , 2 Plates, 2 Poppers	
	Start-Stop:	Audible - Last Shot	

